From planes and kites to butterflies and birds, discover the fables and physics of things that fly.

Use the sheet below to mark off this week's activities as you complete them. See if you can get a BINGO!

Scan the QR code or visit <a href="https://www.michiganlearning.org/takeflight">www.michiganlearning.org/takeflight</a> to see the playlist of videos for this week.




Spot a squirrel	Do 60 mins. of activity	Read for 20 minutes	Find the hidden items in Blown Away	Watch Read, Write, ROAR!
Read for 20 minutes	Watch Math Mights	Look for birds	Spot a plane in the sky	Do 60 mins. of activity
Do 60 mins. of activity	Watch Wimee's Words	HAVE FUN! (Free Space)	Fly a kite	Read for 20 minutes
Watch Read, Write, ROAR!	Make a helicopter from paper	Watch Math Mights	Watch InPACT at Home	Watch Wimee's Words
Watch InPACT at Home	PACT at Read for 20 be a		Do 60 mins. of activity	Try Amelia Earhart's Word Find






# **Amelia Earhart's Travelling Word Find**

F	T	P	L	A	N	E
U	Т	N	S	N	R	М
N	X	K	K	A	A	Т
D	F	L	Y	ı	N	G
М	L	В	S	Z	1	М
Н	Р	1	L	0	Т	W
Р	A	C	K	V	N	E



Help Amelia find all the words related to her travels!



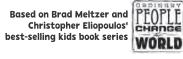
**PILOT** PLANE **FLYING** SKY **FUN PACK** 

Find more games and activities at pbskids.org/xavier













Produced by:



We were having fun in the yard until the wind blew our stuff all over the place! Now I can't find my hat! My ukulele! And all this other random stuff! Help me find:















As you find things, number them so we can see they're all there. Then color the whole scene.





#### PARENTS: CLUES YOU CAN USE to help kids find...

- Peg's hat It's on top of a hydrant.
- Peg's uke It's upside down, leaning against the fence.
- 1 number 5 It's on the front of Connie's house.
- · 1 fish It's on my roof.
- 6 bones Check Cat's drawing, a roof, under a house, beside the same house, on the front of Viv's house, and under a very Big Dog.
- 1 number 7 It's just beyond a fence.
- 5 marbles Find them on a wheel, in the sky, on a necklace, on Viv's roof, and on a house beyond a 7.

Find more games and activities at pbskidsforparents.org



# **ACTIVITY GUIDE**

**Episode 201:** Read, Write, Roar Pizzeria



## Let's Write

Open a restaurant in your home! Work with your child to create a menu of what will be served for a meal in your household. Have your child present the menu to members of your household. As everyone selects their meal choices the student can write down the order.

Menu:	Meal order for
	Maal audau fau
	Meal order for



# **ACTIVITY GUIDE**

Episode 202: Precipitation starts

with P

Book: What Is Precipitation? by Robin

Johnson



## Letter Heroes

Read the sentence out loud. Highlight or lightly color over the uppercase letter **P's** and lowercase letter **p's**.

# Pp

I like playing in puddles!

The next time it rains, put on your boots and jump in a puddle.

## Words to Know

- **precipitation** water that falls from the clouds
- temperature tells us how hot or cold something is
- rain liquid water that falls from clouds
- snow solid water that falls from clouds when is it cold
- sleet small hard ice pellets that falls from clouds
- **hail** hard chunks of ice that falls from clouds

## Draw It

Draw the different kinds of precipitation falling from the clouds.












## **Learning Goals**

Identify and name shapes.



## **What You'll Need**

- Construction paper
- Wooden craft sticks
- Glue
- Googly eyes (optional)
- Markers or crayons
- Scissors

#### Steps

- Cut out shapes! With the construction paper, cut out various shapes, including squares, circles, ovals and triangles. Look at the picture above for an idea of which shapes to make and what size.
- 2. Make a frog and bird! After you've cut out the shapes, glue them together, using the picture above as a guide to make a frog and a bird. If you don't have googly eyes, use a marker or crayon to draw the eyes.
- 3. Make puppets! Glue a wooden craft stick to the frog and the bird. Now you've got puppets!

#### **Watch Video**



#### Talk Together

- Tell me about the shapes we used to make the puppets.
- What happens to the circle when we cut it in half?

#### **Book Suggestion**

Mouse Shapes/Figuras y ratones,
by Ellen Stoll Walsh

#### Online Game

Peg + Cat: The Highlighter Zone

pbskids.org/peg/games/ highlight-zone/

Find more fun activities at pbssocal.org/familymath

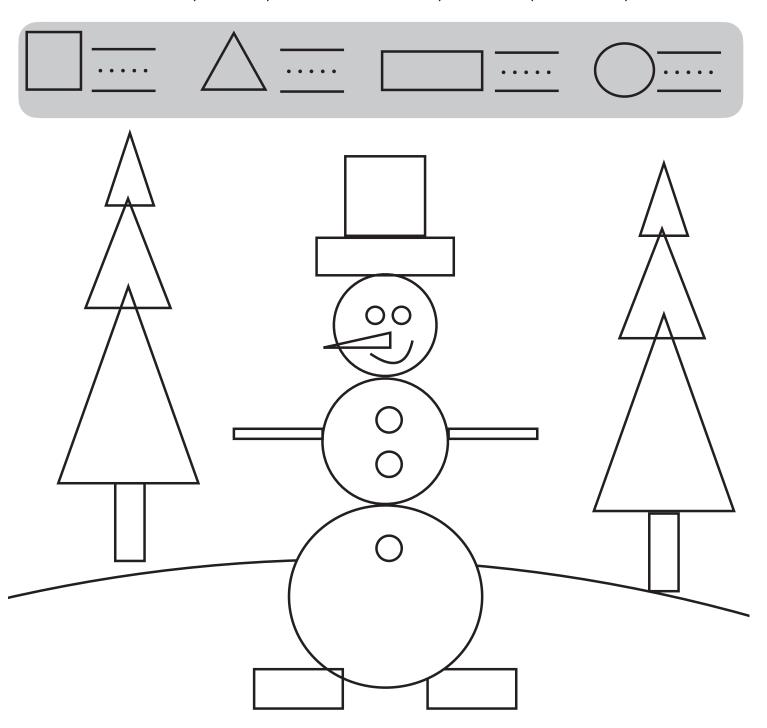






# Hunt For Shapes

Direction: Hunt for shapes in the picture. Record how many of each shape are in the picture.



Math Mights Kindergarten #206 | © Strategic Intervention Solutions, LLC | mathmights.org