

Week 7: When I Grow Up

August 5-11

All summer we'll learn about different careers—this week, think about all the exciting possibilities in your future!

Use the sheet below to mark off this week's activities as you complete them. See if you can get a BINGO!

Scan the QR code or visit www.michiganlearning.org/whenigrowup to see the playlist of videos for this week.



Learn about a family member's job	 Do 60 mins. of activity	 Read for 20 minutes	Draw yourself as a grown up	Watch Read, Write, ROAR!
 Read 20 minutes	 Watch Math Might's	Try a new food	Watch Wimee's Words	 Do 60 mins. of activity
 Do 60 mins. of activity	Watch Wimee's Words	 HAVE FUN! (Free Space)	Learn about a family member's job	 Read for 20 minutes
Watch Read, Write, ROAR!	Watch Meet the Helpers	 Watch Math Might's	Watch InPACT at Home	Try Wimee's Maze
Watch InPACT at Home	 Read for 20 minutes	Play Alma's Way	 Do 60 mins. of activity	Create a musical instrument



Help Wimee get to his friend's house.
Then, circle all the letters you can find.



Join our live interactive shows at Wimee.tv






When I Grow Up

_____ Name

Here's a drawing of me when I am grown up!

When I grow up, I want to be...

For more games and activities visit pbskidsforparents.org




PBS KIDS and the PBS KIDS Logo are registered trademarks of Public Broadcasting Service. Used with permission. Made available by the Corporation for Public Broadcasting, a private corporation, funded by the American people.



Play Alma's Way!

This is Alma Rivera. She lives in the Bronx, New York, with her family. Like you, she learns about her world every day. During her adventures, she always thinks things through and has lots of questions.

Cut out the characters and prop pieces along the dashed lines. Use the characters and props to play stories from Alma's Way or create your own!




ALMA'S WAY is produced by Fred Rogers Productions. ALMA'S WAY © 2021, Think It Through Media, LLC. All rights reserved. PBS KIDS and the PBS KIDS Logo are registered trademarks of Public Broadcasting Service. Used with permission. Made possible by the Corporation for Public Broadcasting, a private corporation funded by the American people.





This page was left blank to cut out the activity on the other side.





ACTIVITY GUIDE

Episode 105: All About the Letter A

Scan below to watch lesson



Build It

Circle every lowercase **a** and put a rectangle around every uppercase **A**.

A

b

A

a

a

M

A

a

v

A

R

a

W

m

a



ACTIVITY GUIDE

Episode 213: Winter Weather and the letter L

Book: *I Love Winter* by Lizzie Scott and Stephanie Fizer Coleman

Scan below to watch lesson



Letter Heroes

Read the sentence out loud. Highlight or lightly color over the uppercase letter **L's** and lowercase letter **l's**.

L l

Lilly loves learning a lot of new letters.

Use your finger to sky write the letters Ll.

Find It

Circle the pictures that begin with the letter L.



Write It

Read the question in the box. Use the sentence stem to write what you like to do in the snow. Draw a picture to go with your sentence.

What can you do in the snow?

Paper Plate Pizza

This activity explores



Shapes



Number Sense & Counting

Learning Goals

Practice counting 1-20 by using number words and writing numerals.



What You'll Need

- Paper plate
- Red crayon or marker
- Brown crayon or marker
- Construction paper
- Scissors
- Glue

Steps

- 1. Make a pizza!** Color the paper plate's edges brown to make a pizza crust. Color the center red to make the sauce.
- 2. Add the cheese!** Cut out 10 triangles for your cheese, 5 circles for your pepperoni and 5 rectangles for another topping of your choice.
- 3. Add the toppings!** Write numbers 1 through 20 on your toppings and glue them onto your pizza pie. Count all of your toppings all the way to 20!

Watch Video



Talk Together

- Which group of toppings do you have the most of?
- How many cheese triangles are there?

Book Suggestion


*El último malvavisco/
The Last Marshmallow,*
by Grace Lin

Online Game

Curious George: Train Station

<https://pbskids.org/curiousgeorge/busyday/trains/>

Find more fun activities at pbsocal.org/familymath




Match the Drawing



Directions: Draw a line to match the labeled drawing to the word problems.

hotdogs


hamburgers



Karl has 5 toy trucks. For his birthday he got 2 toy cars. How many toys does Karl now have all together?

trucks

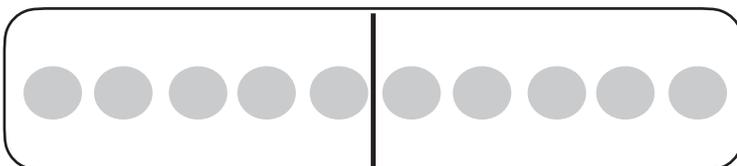
cars



Cindy made cupcakes for the school bake sale. She made 5 chocolate cupcakes and 5 vanilla cupcakes. How many cupcakes did Cindy make in all?

chocolate

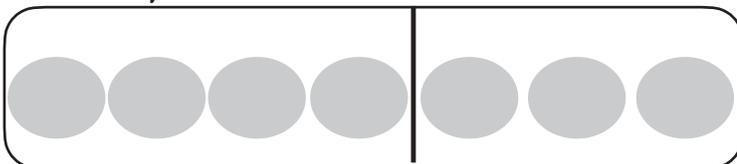
vanilla



Reagan made her friend a bracelet. She put 4 yellow beads and 3 blue beads on the bracelet. How many beads are on the bracelet?

yellow

blue



Jamal had some friends over for a barbecue. 2 friends ate hot dogs. 3 friends ate hamburgers. How many hot dogs and hamburgers were eaten altogether?