## Week 8: Shoot for the Stars

## Look up at the night sky and into outer space and meet people who risked everything to follow their dreams.

Use the sheet below to mark off this week's activities as you complete them. See if you can get a BINGO!



<b>**</b> Stargaze	Do 60 mins. of activity	Read for 20 minutes	Pretend to be an astronaut	Watch Read, Write, ROAR!
Read for 20 minutes	Watch Math Mights	Design your own telescope	Watch Wimee's Words	<b>بڑ</b> Do 60 mins. of activity
Do 60 mins. of activity	Watch Wimee's Words	HAVE FUN! (Free Space)	Look at the clouds	Read for 20 minutes
Watch Read, Write, ROAR!	Draw a space creature	Watch Math Mights	Watch InPACT at Home	Visit a new place
Watch InPACT at Home	Read for 20 minutes	Try a new food	<b>بڑ</b> Do 60 mins. of activity	<b>*</b> <b>*</b> Stargaze




## August 12-18





- Color this page and ask a grown-up to help cut along the dashed lines.
- ✤ Wrap it around a paper tube and then tape the edges of the sheet together.
- Use your new telescope to look at the moon, stars, or objects around you!
- \* Make a map of what you found.



**Design Your Own Telescope** 

#### Find more games and activities at pbskidsforparents.org

Corporation for Public



LET'S GO LUNAI © 2018 LATW Productions Inc. PBS KIDS and the PBS KIDS Logo are registered trademarks of Public Broadcasting Service. Used with permission. Corporate Funding for LET'S GO LUNAI is provided by Target. Made available by the Corporation for Public Broadcasting, a private corporation funded by the American people.

cob

Sponsored by:

•





## ACTIVITY GUIDE

**Episode 106:** Funny Faces from the Garden

Scan below to watch lesson

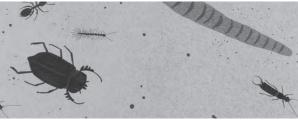


## Sort It

Up

Down

Draw a line from the up arrow **T** to what you would find *up* in a garden. Draw a line from the down arrow to what you would find *down* in the dirt.





### Write It

Follow the Vegetable Face Pizza Recipe to make a healthy snack! What else might you add to the ingredients?

Ingredients: Tortillas Cream Cheese Black Olives Carrot Sticks Cherry Tomatoes Broccoli Celery sticks Step 1:
Lay your tortilla flat.
Step 2:
Take a spoon and get cream cheese from the container.
Step 3:
With the bottom of your spoon, spread the cream cheese out on your tortilla.
Step 4:
Choose your vegetables and make a face. It can be as real looking or as silly as you want.



# ACTIVITY GUIDE

**Episode 215:** Under the Snow and the Letter V **Book**: *Over and Under the Snow* by Kate Messner



### Letter Heroes

Read the sentence out loud. Highlight or lightly color over the uppercase letter **V's** and lowercase letter **v's**.


## Vv

Vera wore a violet vest in the very cold weather.


Use your finger to sky write the letters **Vv.** 

## Write It

Start at the top and follow the clues to change each word. Sound out each new word and say it in a snap.



change the  ${\boldsymbol{c}}$  to a  ${\boldsymbol{f}}$ 



change the **n** to a **t** 

f a



Read the question below. Answer the question using the sentence stem.

What lives under the snow?

A \_\_\_\_\_ lives under the snow.

### Draw It

Draw a picture to go with your sentence above.

### Count It

How many Vv's can you find on this pgae?

Michigan Learning Channel

Read, Write, ROAR!™ Kindergarten Episode 215

78 | Summer Fun Activity Book | Early Learners | Michigan Learning Channel



This activity explores

#### **Learning Goals**

Explore and compare the weight of different objects.



#### What You'll Need

- Ruler
- 2 paper cups
- Tape
- Marker
- Small toys like marbles, toy cars, duckies or feathers

### Steps

- Make a balance! Place the marker at the midpoint of the ruler (around the 6-inch mark) so it makes a cross. Tape the marker to the ruler to secure it.
- 2. Make a scale! On the side without the marker, tape the bottom of each cup to each end of the ruler. Now it's a scale!
- **3. Weigh the toys!** Put a different number of marbles in each cup and observe what happens. Then compare two different toys, like a marble and a feather or a duckie and a toy car.

#### Watch Video



#### **Talk Together**

- Before we add items to the cup, which one do you think will weigh more? Why?
- Does the bigger object always weigh more?

#### **Book Suggestion**

Lia & Luís: ¿Quién tiene más?/Lia & Luis: Who Has More?,

by Ana Crespo and illustrated by Giovana Medeiros

#### **Online Game**

Peg + Cat: Happy Camel

<u>pbskids.org/peg/games/</u> <u>happy-camel/</u>

Find more fun activities at pbssocal.org/familymath

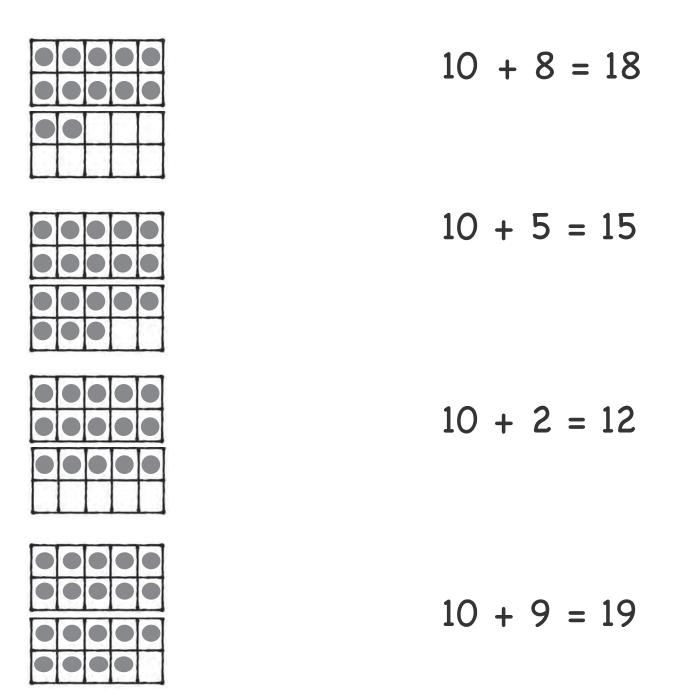






# Match Up Equations and 10-Frames

**Directions:** Draw a line to match the double 10-frame with the equation that represents the same number.



Math Mights Kindergarten #403 | © Strategic Intervention Solutions, LLC | mathmights.org